
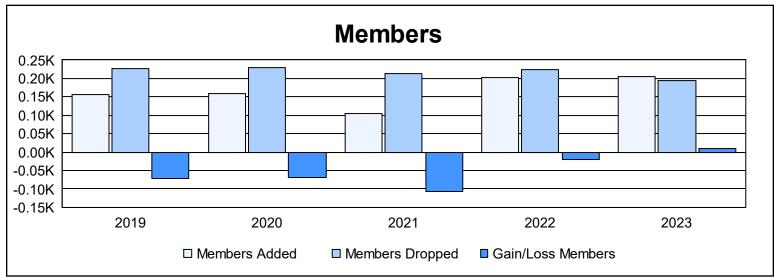
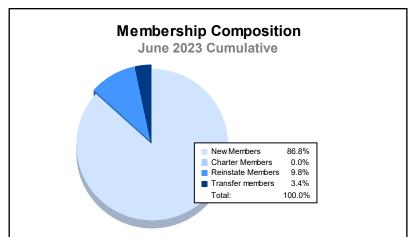
District 19 S

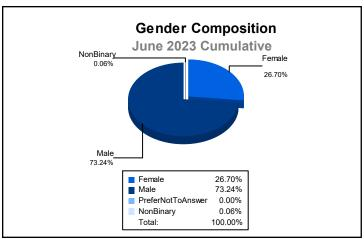
As of June 2023 Cumulative

Year	New Clubs	Dropped Clubs	Gain/ Loss Clubs	New Members	Charter Members	Reinstate Members	Transfer Members	Total Member Added	Total Members Dropped	Gain/ Loss Members
2018-2019	0	0	0	124	2	12	17	155	228	-73
2019-2020	0	0	0	136	1	12	11	160	230	-70
2020-2021	0	0	0	90	0	10	6	106	214	-108
2021-2022	0	0	0	143	1	37	22	203	224	-21
2022-2023	0	0	0	177	0	20	7	204	195	9
Average	0	0	0	134	1	18	13	166	218	-53









MBR0065 Page 2 of 2 3/6/2024 2:33:48PM